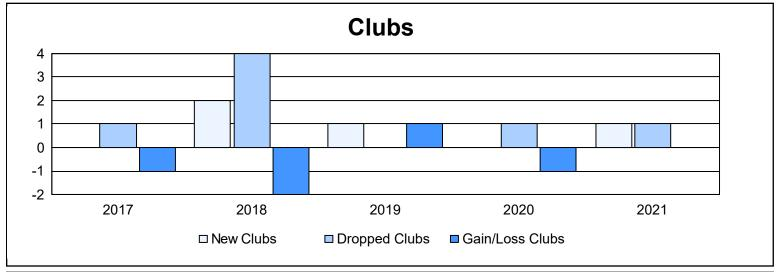
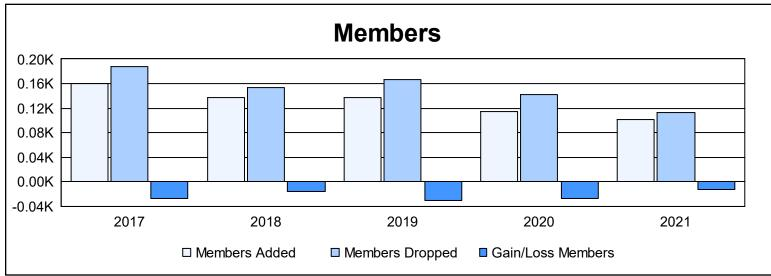
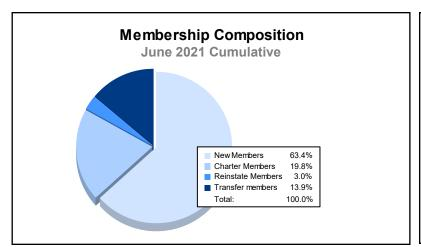
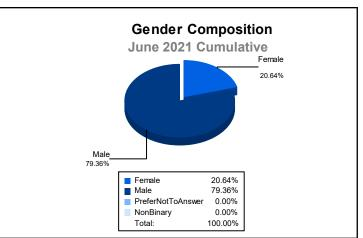
District 111ON As of June 2021 Cumulative

Year	New Clubs	Dropped Clubs	Gain/ Loss Clubs	New Members	Charter Members	Reinstate Members	Transfer Members	Total Member Added	Total Members Dropped	Gain/ Loss Members
2016-2017	0	1	-1	130	0	1	29	160	187	-27
2017-2018	2	4	-2	72	47	2	17	138	154	-16
2018-2019	1	0	1	97	27	1	12	137	167	-30
2019-2020	0	1	-1	84	1	1	29	115	142	-27
2020-2021	1	1	0	64	20	3	14	101	113	-12
Average	1	1	-1	89	19	2	20	130	153	-22









MBR0065 Page 2 of 2 5/10/2022 2:53:35AM